

### BioBright

the smart laboratory of the future MIT Media Lab & Harvard Medical School, MS '14

# \$50bn



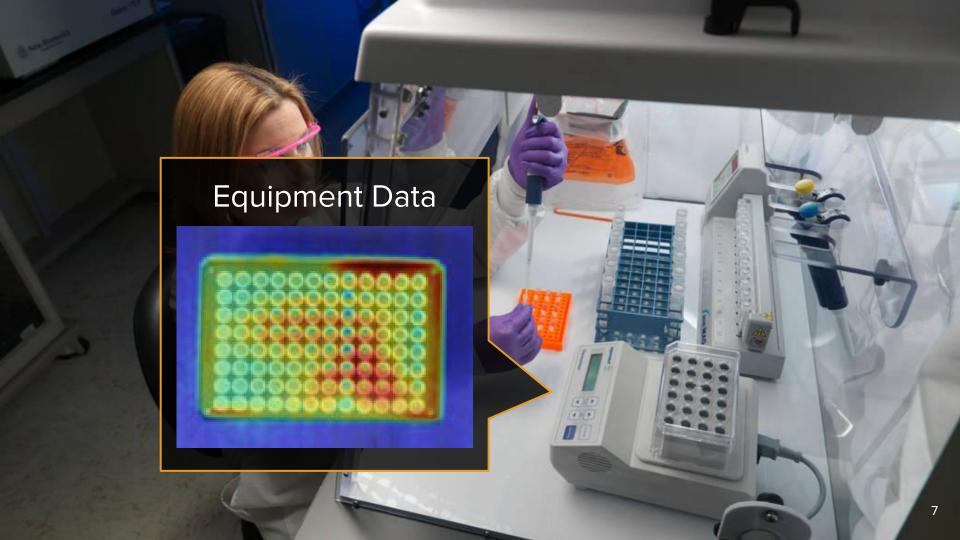
"I spend around 2 weeks collecting the data I need to make a 2 minute calculation and decision"

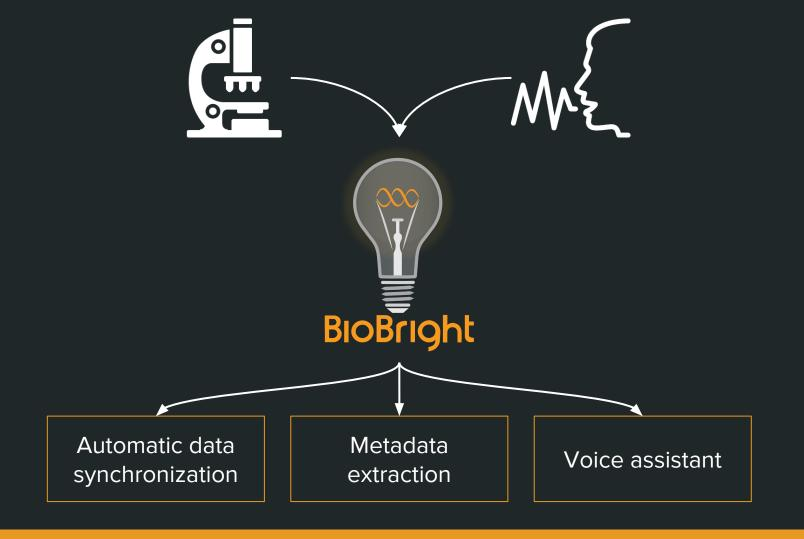
- Head of Research Group

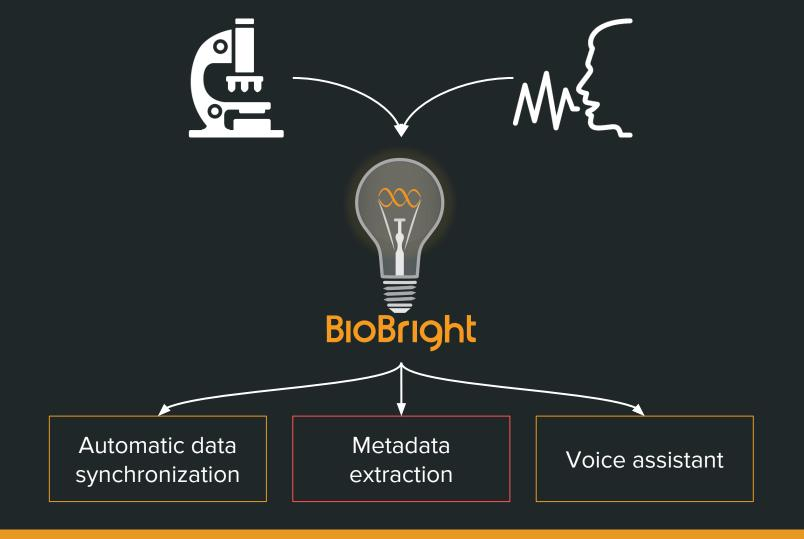
top 10 Pharmaceutical company











### **Save Current Search**



### **Favorite Searches**

IR Photos Last Week's MetaXpress Western Blot Notes

### **Common Searches**

Today Yesterday Last Week Last Month

CSV MetaXpress Images Text Video







Date Created	Filetype	Filename	Experiment	Protocol
Jul 19 2016	TIFF	092bs7nte5aab.tiff	RaymondLAB-076b	Hepatotoxicity Assay 1G
Jul 20 2016	TIFF	092bs7nte5aca.tiff	RaymondLAB-076b	Hepatotoxicity Assay 1G
Notes: DAY 4 PEETRI 2.0 (+C) T40 POST BLEACH 11 - CY.A 12 - Ca 13 - C55 14 - Chl 15 - R 16 - 7 17 - CY 18 - Q Acquired from Photometric	s	Experiment base name: ES-12-1-2 Experiment set: ES-12 Column: Cmpd Exposure: 7 ms Binning: 2 x 2 Region: 1392 x 1040 offset at (0 0) Subtract: Off Shading: Off Digitizer: 20 MHz Gain: Gain 2 (4x) Camera Shutter: Open for Expose		Clear Count: 1 Clear Mode: CLEAR PRE SEQUENCE Frames to Average: 1 Trigger Mode: Normal (TIMED) Temperature: -3.8 LAF Performed: 1 LAF Plate Bottom Attempts: 1 LAF Plate Bottom Success: 1 LAF Plate Bottom Exposure Attempts: 1 LAF Plate Bottom Exposure: 3 LAF Plate Bottom Position: 10835 LAF Well Bottom Attempts: 0

"The BioBright system augments a single researcher to do the work of two with more than 20 times greater accuracy"

- Bijan Pesaran, Professor

NYU

"Best of all, people enjoy using the system. What used to be a tedious burden is becoming an opportunity for discovery."

- Bijan Pesaran, Professor

NYU



## BioBright

the smart laboratory of the future

charles@biobright.com